

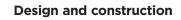
# Raychem screened, separable coupling connection system RSTI-CC-68 800 A up to 42 kV

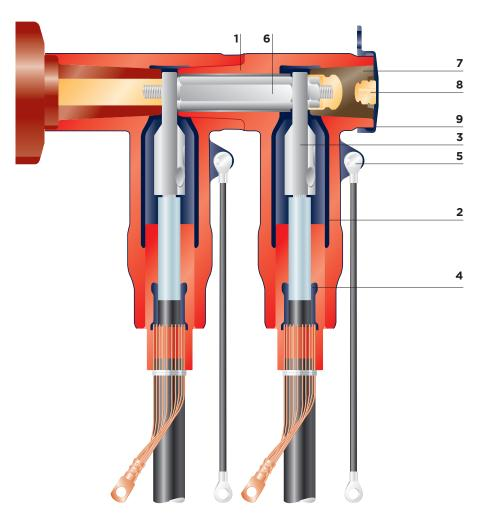


# Raychem Screened, Separable Coupling Connection System RSTI-CC-68800 A up to 42 $\rm kV$

## Features

- The screened coupling connector is designed to mate with the rear end of the base screened connector system RSTI designed for 42 kV.
- The insulation of the coupling connector is made of a highly modified silicone rubber characterised by high tracking resistance, elongation at break and non-flammability.
- A thin-walled screen is permanently bonded onto the insulation and protects the connection system against accidental contact.
- The screened coupling connector need not be removed for oversheath testing.
- The combination of screened connector and coupling connector exceeds CENELEC HD 629.1 S1 requirements, which include BS, VDE and other international specifications.
- Design of combination fits 630 A and 1250 A bushings (Interface " $C_1$ " and " $C_2$ ") as specified by EN 50180 and EN 50181.
- The compact design supports the use of double "T" connections inside standard terminal boxes.
- The wide application range covers cable cross-sections from 35 to 300 mm<sup>2</sup>.
- Conductor connection with mechanical or DIN lugs.
- Easily accessible rear plug with capacitive test point.
- Few accessories required for system test and earth connection.
- Complete kit including lugs for easier installation and storage.





## 1 Screened body

A thin-walled conductive outer screen is permanently bonded to the silicone rubber insulating material of the body.

## 2 Inner screen

A conductive inner layer, as a faraday cage around the compression or mechanical lug, prevents corona at rated voltage.

#### **3** Compression or mechanical lugs

Specially designed DIN compression lugs, as well as tinned, mechanical lugs with shear bolts for connecting either aluminium or copper conductor cables.

## 4 Stress cone adapter

Relieves electrical stress at the point where the cable screen is cut. The insulated section, extending beyond the wire shielding, provides a convenient point for oversheath testing.

## 5 Earthing eye and ground lead

Provides a connection point for earthing the screen.

## 6 Threaded pin assembly

A threaded pin assembly together with a spring washer and hex nut ensure high-performance electrical and mechanical contact with the bushing.

### 7 Rear plug with test point

Removable rear plug with capacitive test point.

## 8 Test point

The test point is used to determine whether the circuit is energised; alternatively it can be used for phasing.

### 9 Conductive end cap

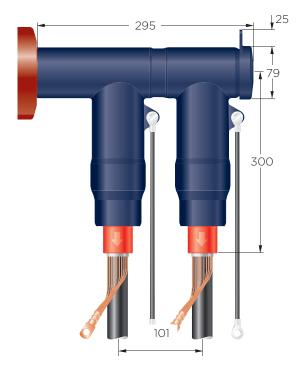
Electrical screen and protection of the rear end of the separable connector.



# Applications

## **Double connection**

Items required for 3 phases: 1 x RSTI-68xx (Basic kit) 1 x RSTI-CC-68xx (Coupling connector kit)



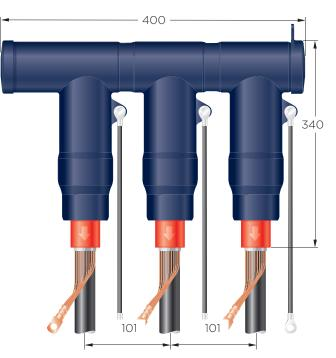
## Accessories

## Test rod

Ref. no.: RSTI-68TR; Length: 310 mm RSTI-68TRL; Length: 460 mm RSTI-68TRA; Kit includes 2 short and 1 long testrod

## Single core branch off

Items required for 3 phases: 1 x RSTI-68xx (Basic kit) 1 x RSTI-68TP (Terminating plug kit) 2 x RSTI-CC-68xx (Coupling connector kit)



## Disconnectable inline joint

Items required for 3 phases: 1 x RSTI-68xx (Basic kit) 1 x RSTI-68TP (Terminating plug kit) 1 x RSTI-CC-68xx (Coupling connector kit)



Ref. no.: RSTI-68TP



# Earthing adapter

Ref. no.: RSTI-68EA20; Ball diameter: 20 mm RSTI-68EA25; Ball diameter: 25 mm



Note:

All applications as shown in the brochure need to have a mechanical support, based on the requirements for dynamic short circuit.



305



# **Technical data**

Cable insulation diameter range	22.4 - 42.0 mm
Connector cross-section range	35 - 300 mm <sup>2</sup>
Maximum system voltage	42 kV
Continuous current rating	800 A
Basic impulse level	200 kV
Partial discharge at 2 U <sub>0</sub>	< 2 pC
AC voltage withstand, 5 min	93.5 kV
DC voltage withstand, 15 min	125 kV
Thermal short circuit, 1 s	55 kA
Thermal short circuit, 3 s	32 kA
Dynamic short circuit	125 kA

The adapters meet the international CENELEC HD 629.1 S2 specification

## **Selection table**

## Screened separable coupling connection system 36 kV and 42 kV with DIN compression lugs

Cross section	DiameterReference numberCore insulationConductor material		
mm <sup>2</sup>	min max mm mm	AI	Cu
50	22.4 - 35.5	RSTI-CC-6811	RSTI-CC-6821
70	22.4 - 35.5	RSTI-CC-6812	RSTI-CC-6822
95	22.4 - 35.5	RSTI-CC-6813	RSTI-CC-6823
120	22.4 - 35.5	RSTI-CC-6814	RSTI-CC-6824
150	28.9 - 42.0	RSTI-CC-6815	RSTI-CC-6825
185	28.9 - 42.0	RSTI-CC-6816	RSTI-CC-6826
240	28.9 - 42.0	RSTI-CC-6817	RSTI-CC-6827
300	28.9 - 42.0	RSTI-CC-6818	RSTI-CC-6828

Kits including deep indent compression lugs on request. Contact your local sales representative.

## Screened separable coupling connection system 36 kV and 42 kV with mechanical lugs and shear bolts

Cross section	Diameter Core insula min n	ation max	Reference number Conductor material Al or Cu
mm²	mm n	mm	
35-95 95-120	22.4 - 3	35.5	RSTI-CC-6851
95-120	22.4 - 3	35.5	RSTI-CC-6852
150-240	28.9 - 4	42.0	RSTI-CC-6853
300	28.9 - 4	42.0	RSTI-CC-6855

Kits for 3-core applications on request. Contact your local sales representative.

While TE Connectivity (TE) has made every reasonable effort to ensure the accuracy of the information in this catalog. TE does not guarantee that it is error-free, nor does TE make any other representation, warranty or guarantee that the information is accurate, correct, reliable or current. TE reserves the right to make any adjustments to the information contained herein at any time without notice. TE expressly disclaims all implied warranties regarding the information contained herein, including, but not limited to, any implied warranties of merchantability or fitness for a particular purpose. The dimensions in this catalog are for reference purposes only and are subject to change without notice. Specifications are subject to change without notice. Consult TE for the latest dimensions and design specifications. Raychem, TE Connectivity and TE Connectivity (logo) are trademarks.

TE Energy – innovative and economical solutions for the electrical power industry: cable accessories, connectors & fittings, insulators & insulation, surge arresters, switching equipment, street lighting, power measurement and control.

Tyco Electronics Raychem GmbH a TE Connectivity Ltd. Company TE Energy Finsinger Feld 1 85521 Ottobrunn/Munich, Germany

Phone: +49-89-6089-0 Fax: +49-89-6096345

energy.te.com

